

## Winch Expertise and Innovation

Find us on Facebook

Search

SHARE f 💆 🖂 8<sup>+</sup>

Gallery About us **Products Download** Home News Contact us Language



→ Home > Products > AUTOMOTIVE WINCH > Self-Recovery Winch (Seal Series) > Seal Gen2 9.5rsi

#### **Products**

**DEFENCE & SECURITY WINCH AC WINCH** 

#### AUTOMOTIVE WINCH

- Self-Recovery Winch (Seal Series)
- Self-Recovery Winch (DV Series)
- Championship Winch (Blazer)
- Rock Sports Winch
- Utility Duty Winch
- Accessory
- Discontinued Products POWERSPORTS WINCH INDUSTRIAL WINCH **CHAIN HOIST**













## Seal Gen2 9.5rsi

- 12V DC severe duty winch rated at 9,500 lb pulling meets or exceeds your expectations.
- Heavy duty series wound motor equipped with thermal protection switch alters.
- 4 equally positioned pin holes with a stainless steel ergonomic Thandle make it possible to reposition in 90 degree increments.
- Both built-in digital signal two ways wireless remote control and wired water-proof remote control
- Cutout switch activates or deactivates the winch.
- A 12 strand construction synthetic rope coated to improve abrasion and has no water absorption.
- Tough aluminum die cast housings withstand strength of 2.0 x rated load of winch
- The U.S. Germany, U.K. France, etc patented mechanical cone brake outside the drum expedites heat dispersion and also makes the winch ideal for use with synthetic rope.
- Meet SAE J706, CE Machinery Directive 2006/42/EC and CE Electromagnetic Compatibility Directive 2004/108/EC.

#### **Specification/Part Numbers**

- Part number: PN 295860
- Rated line pull: 4,309 kg / 9,500 lb single line
- **Motor:** 3,730 w / 5.0 hp 12V series wound
- Gear ratio: 3-stage planetary 159:1
- Clutch (freespooling): Rotating ring gear
- Brake (outside the drum): Automatic, full load CBS (Cone Brake Structure)
- Winch construction: Aluminum die cast housings with steel drum
- **Drum size:** 63.5 x 227 x 273 mm (2.5" x 8.9" x 10.7")
- Control: Both built-in digital signal two ways wireless remote control and waterproof remote with thermometric indicator LED w/ 5 m (17') cord
- Rope type: Synthetic rope SK-75
- Rope size: 10 mm x 30.5 m (3/8" x 100')
- Mounting bolts pattern: 254 x 114 mm (10" x 4.5")
- Mounting: Foot forward or foot down mounting workable
- Finish: Matte black powder-coated
- Winch weight (including rope): 32 kg / 70.5 lb
- Gross weight: 44.5 kg / 97.9 lb
- Box dimension, (L x D x H): 682 x 209 x 430 mm (26.8" x 8.2" x 16.9")

Intelligence Dashboard (IDB) - Included on Seal Gen2 9.5i/9.5si/9.5rsi Models



#### Vehicle Battery Life

The Intelligence Dashboard (IDB) displays the battery condition of your vehicle.



Wireless Remote Control Icon - Seal Gen2 9.5rsi Only



#### Wireless Signal Icon

The Intelligence Dashboard (IDB) includes a blue wireless signal icon that is continuously illuminated to confirm the wireless remote is paired with the winch.



#### Wireless Signal Strength

The solid green LED on the wireless transmitter indicates good signal strength, but a flashing red LED indicates a weak signal.

## Cable IN/OUT Direction Indicators

The green triangle icons on the Intelligence Dashboard (IDB) will light sequentially to indicate the rope winding direction. The green triangles will turn to red triangles if the motor is over-heating.

## **Thermal Protection**



#### **Temperature Warning**

The flashing red temperature icon on the Intelligence Dashboard (IDB) indicates the motor is over-heating.

# Handheld Remote Warning

The two green LED indicators on the wired remote control will change to red if the motor is over-heating.



## Line Speed and Amp. Draw (1st layer of rope on the drum):

Line Pull,	Line Speed,	Amp, Draw, A
kg / lb	mpm / fpm	12V
No load	19.3 / 63.3	60
907 / 2,000	4.8 / 15.7	115
1,814 / 4,000	3.6 / 11.8	210
2,722 / 6,000	2.8 / 9.2	245
3,629 / 8,000	2.3 / 7.6	280
4,309 / 9,500	2.2 / 7.2	380

## **Line Pull and Rope Capacity:**

Layer of Rope	Pull by layer, kg / lb	Total Rope on the Drum, m / ft
1 <sup>st</sup>	4,309 / 9,500	5.1 / 16.7
2 <sup>nd</sup>	3,472 / 7,655	11.7 / 38.4
3 <sup>rd</sup>	2,908 / 6,410	19.7 / 64.6
4 <sup>th</sup>	2,501 / 5,514	30.5 / 100

### Warning

Winches are not to be used for the lifting or moving of persons.

The rated line pull shown is based on the first layer of rope on the drum.

The rope winding on the drum shall remain 10 wraps from the drum.

### Warranty

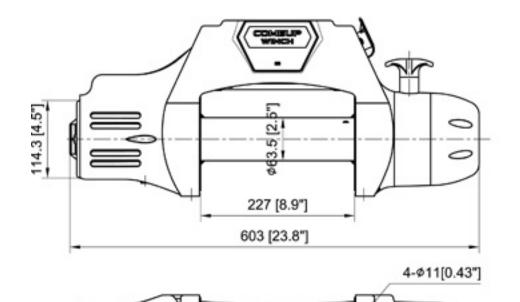
Each new winch is guaranteed against defects in workmanship and material defects for a stipulate period from date of purchase.

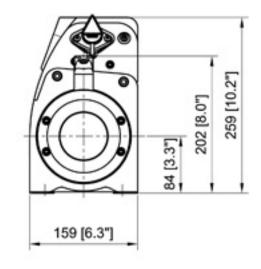
\*Automotive Winch: Limited lifetime warranty for mechanical components,

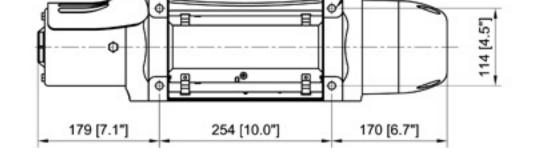
New Seal Gen2 Seies winch a three (3) years warranty for electrical components,

WIRE/SYNTHETIC ROPES ARE NOT INCLUDED UNDER WARRANTY.

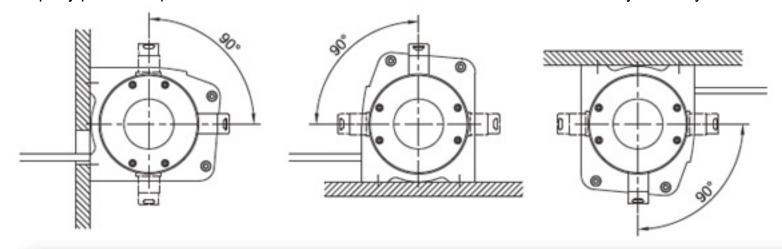
#### Dimension, mm/in:







• 4 equally positioned pin holes ensure seamless clutch transmission and make it easily rotate by 90° increments.



#### **Accessories:**

# Standard Accessories Option Accessories

- Hawse fairlead
- Built-in wireless remote control modules
- Remote control w/5 m (17') cord
- Bridge control box
- Synthetic rope w/sling hook
- 1.8 m (6') 2 gauge battery lead
- Handsaver strap

• Winch accessory kit

GO TOP

Download

Seal Gen2 9.5rsi Operation Manual

2015-04-30

PDF, 0.27 MB



 $\label{local_constraints} \textbf{Copyright} @ \ \textbf{COMEUP INDUSTRIES INC.}, \ \textbf{All Rights Reserved}.$ 

COMEUP

COMEUP is registered trademark of COMEUP INDUSTRIES INC. Specifications are subject to change without prior notice.